

Maths Curriculum

A whole school approach to maths culture, curriculum, assessment, pedagogy and CPD... all of our children can be mathematicians!





Culture

All of our children can be mathematicians!

All of our children can be mathematicians!

At Lingfield Education Trust (LET), our maths **culture**, that underpins and informs all that we do, is based around our shared belief that **all of our children can be mathematicians** – and enjoy the journey of getting there! Our culture is one of **all** staff members being the best prepared possible to ensure **all** children can master **all** of maths. At LET, mastery means every stakeholder moving together to improve their maths – not just children.

This culture informs the **intent** of our maths **curriculum**: all children to factually fluent, procedurally fluent and flexibly fluent so that they can reason to solve problems. We know this intent will give them the best possible chance to master maths at secondary school and have confidence in the workplace and everyday life situations. We intend for our children to be life-long lovers of maths. Our curriculum is designed so that all children learn content in the right order and for the right amount of time.

To **implement** our curriculum, we base our **pedagogy** around a consistent lesson delivery model (LDM) that fuses together the best of cognitive science approaches and the mastery approach to maths. Our robust LDM has several benefits:

- It acts as daily CPD for our staff about the most effective way to help children learn mathematical content
- Allows predictability and consistency for children, especially those with SEND needs
- Acts as a daily induction model for new staff

Learning steps and units of learning last as long as they need for all children to have grasped a concept/area of maths – a proper mastery approach.

To ensure that our curriculum has the desired **impact**, we have a robust assessment, monitoring and **CPD** model that encompasses both pre and post-unit assessments, summative assessments, fluency checks along with ongoing checks for understanding in lessons. Running alongside this same day intervention is at the heart of our curriculum to ensure all children are ready for their new learning.



Curriculum

All of our children can be mathematicians!

Main Maths Curriculum

Our curriculum is one aimed at ensuring our shared belief, that all of our children can be mathematicians, becomes a reality.

We believe strongly that all children can learn their intended curriculum if it is sequenced correctly and affords children enough time to learn mathematical content. For that reason we have based our curriculum around the following materials:

- White Rose Maths
- NCETM Curriculum Prioritisation
- Oak National Academy
- NCETM Mastering Number EYFS
- Number Sense Fact Fluency
- DfE Teaching Children to Calculate Mentally

Where possible, statistics and measures are applied in the wider curriculum to give them a meaningful context and purpose. Skills learned in these areas are then built into our systematic spaced retrieval sessions. In order for connections to be built up between mathematical concepts and representations, maths other than the focus content is built into the varied fluency of maths lessons.

To ensure all children can access mathematical content, we apply the science of cognitive load theory to our curriculum so that children have the prerequisite knowledge for a unit. For example, formal written multiplication is only taught when multiplication table facts have been secured; column addition is only taught when addition/subtraction table facts have been secured.

Each year group's curriculum finishes with a consolidation unit that gives children the chance to practice key skills before the summer recess thus reducing the summer learning loss. This unit is vital as it acts as a buffer so that we can give units and lessons as long as they need for learning to be secured by all.

Learning sequences identify linked mental maths/fact fluency starters; where a dedicated practical lesson is required; where a problem-solving lesson fits; when assessment/pause/stretch should take place; and when a practice lesson is required to allow children to simply consolidate what they have learnt.

Main maths lessons are one hour daily. Retrieval is five minutes daily. Fact fluency is 10 minutes daily.

Curriculum Design Principles



Mathematics



mathematics curriculum together?

Are gaps identified from assessments addressed?

This document is supported by the Mathematics Masterclass webinar, housed within the Trust CPD portal. The Trust also has an optional Mathematics curriculum available, which exemplifies each of the below design principles.

Each of our schools are required to ensure that the National Curriculum content for mathematics is adhered to, as a minimum. In line with National Curriculum guidance, schools are free to introduce new content at any point in the relevant key stage.

To ensure all of our children have the best possible maths education, our maths curriculum meets all of the standards of **LET** curriculum design principles.

Overall Curriculum Considerations		
Is the curriculum a mastery curriculum that allows all pupils to move together securing fluency, reasoning and problem-solving	ś	
Early Years	Substantive	e Knowledge
Does the EY curriculum have the same level of detail as KS1 and KS2?		coherent appr
Does the EY curriculum plan for the teaching and practice of matching, sorting, ordering, comparing and patterning?		curriculum leac
Does the EY curriculum develop spatial awareness and spatial reasoning skills?		l Knowledge
Does the EY curriculum develop a secure understanding of subitising, counting and quantity?	<u> </u>	curriculum equi
Does the EY curriculum develop a secure understanding of number composition to 10?		curriculum equi
Does the EY curriculum develop a secure understanding of pattern and patterns within the number system?		al Knowledge: systematic app
Does the EY curriculum lead to automaticity in some add and take facts within 10?	strategies?	
Fact Fluency	Condition	al Knowledge:
Does the curriculum plan for the systematic teaching of a conceptual understanding of KS1 addition and subtraction facts?	Is there a s	systematic - red
Does the curriculum plan for the assessment of addition and subtraction fact automaticity?		dren taught to
Is there a systematic approach to the retention of KS1 addition and subtraction facts in LKS2?		systematic app
Is there a systematic approach to the remediation of KS1 addition and subtraction facts in LKS2?		dren taught to
Does the curriculum plan for the systematic teaching of a conceptual understanding of multiplication and division facts?	Greater De	
Does the curriculum plan for the assessment of multiplication and division fact automaticity?		curriculum plan
Is there a systematic approach to the retention of multiplication and division facts in UKS2?	Mixed-Age	
Is there a systematic approach to the remediation of KS1 multiplication and division facts in UKS2?	Retrieval	effective, and
is more a systematic approach to the femicianance of Net membership and division facility in 0025	1	systematic and
	Interventio	

	30DSIGITIIVE KITOWIEGGE
	Is there a coherent approach to teaching all substantive knowledge by the end of the key stage?
	Does the curriculum lead to Year 6 children being taught all Year 6 curriculum content?
	Procedural Knowledge
-	Does the curriculum equip all pupils with knowledge of how to calculate using a range of mental strategies?
-	Does the curriculum equip all pupils with knowledge of how to lay out and complete formal algorithms?
_	Conditional Knowledge: arithmetic
_	Is there a systematic approach to teaching children how to decide upon the most efficient calculation strategy including mental
_	strategies?
	Conditional Knowledge: reasoning and problem-solving
	Is there a systematic - reasoning hierarchy based - approach to teaching reasoning?
П	Are all children taught to reason and given opportunities to reason?
_	Is there a systematic approach to teaching all children to solve-problems?
-	Are all children taught to solve a wide range of problems?
-	Greater Depth
-	Does the curriculum plan for exposing children, who have grasped content rapidly, to rich and sophisticated problems?
_	Mixed-Age
	Is there an effective, and fair to teachers, mixed-age curriculum with the same level of detail as non-mixed?
	Retrieval
٦	Is there a systematic and documented approach to retrieving prior learning from across the full curriculum?
	Intervention
	Does the curriculum explicitly build in same day intervention so no child encounters new learning without prior learning secure?
	Curriculum Documentation
	Is there a clear long term plan in place – which units are studied by which year groups in which term?
	Are units within the curriculum sequenced in an effective manner?
	Do medium term plans effectively sequence small steps of learning?
	Do unit designs act as sequences of learning that allow teachers to know when problem-solving and assessments should take place?
	is there an effective calculation policy that is integrated into the curriculum?
	Is there an effective manipulatives policy that is integrated into the curriculum?
	Does the curriculum plan to expose children to mathematical careers?
	Does the curriculum plan to expose children to historical mathematicians and their legacy?
	Assessment
	Does the school have effective fact fluency checks for addition/subtraction and multiplication/division?
	Does the school have effective end of unit assessments that act as a diagnostic tool for determining what children have and
	have not learnt?
	Does the school have effective end of term summative assessments that find out if children can bring the different strands of the

Mixed-Age Classes

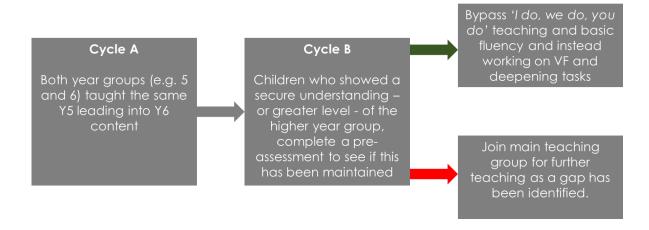
Our approach to mixed-age planning:

- Only one input which moves from the lower year group content to the higher for all.
- Year A and Year B cycle to allow for longer units to cover key skills from both year groups where necessary.
- Anchor units of place value, addition & subtraction, multiplication & division and fractions are in both Year A and Year B.
- Other units are spaced over Year A and Year B with only one input which moves from the lower year group content to the higher for all.
- In the second cycle, children who showed greater depth in the first cycle for anchor units, will complete a pre-assessment to identify if this level of understanding has been maintained.
- If it has they will bypass teacher input and basic fluency (our everyone on the bus task), and instead independently or in a collaborative group work on varied fluency and rich, sophisticated reasoning tasks.
- If the pre-assessment reveals, they have not maintained the earlier level of understanding they will join the main teaching to reinforce their earlier learning.

Lingfield 6

Pre-Assessment: Year 6 Place Value

• NCETM CP sequencing have been used for these year groups, as it better caters for the younger year group.



Place Value (10)
Addition & Subtraction (10)
Summative Assessment
Spatial Reasoning & Pattern
Place Value (20)
Measures
Addition & Subtraction (20)
Place Value (50)
Summative Assessment
Multiplication & Division
Place Value (100)
Time
Summative Assessment
Consolidation

Maths Long-Term Plan

Year 1

Number, Place Value, Calculations, Fractions

Geometry

Measurement

Statistics

Assessment



Daily Maths Timetable

This curriculum aims to deliver mathematical excellence for all children.

For this happen the following daily mathematical diet is followed.

These sessions are be split to address cognitive load issues.

Maths Lesson

1 Hour

New Content

SDI

Every child secure before next lesson

Retrieval 5 minutes Fluency
10 minutes



Y3 Maths Plan

Unit Fractions

These are **NOT** lessons but learning steps and each one takes as long as it takes for **ALL** children to be secure.

Do **NOT** start the unit until **ALL** children have passed the prior learning check.

The unit takes as long as it takes for **ALL** children to pass the end of block assessment.

Do **NOT** move on to the next lesson until **ALL** children can do it.

Do **NOT** move onto the next unit until **ALL** children have passed the end of block assessment.

Learning Steps

Prior learning check & remediation/deepening of prior

Wholes, equal parts and unequal parts
Identify equal parts when they don't look the same
Identify unit fractions
Match fractions to division
Match fractions to fraction notation
Order unit fractions by size of denominator
Order unit fractions on a number line
Repeated addition of unit fractions to form a whole
Find unit fractions of amounts 1
Find unit fractions of amounts 2

PS Lesson: unit fractions (visual problems)

Assessment

Pause & Stretch: re-assessment & deepening as required

PS Skills Lesson: finding starting points

No time stipulations – lessons take as long as needed to be secured by all children.

Spaced Retrieval Sessions



To ensure the content learnt in maths lessons is retained, all learning is built into our systematic, spaced retrieval plans.

This ensures that all key knowledge is regularly retrieved and that nothing is left out.

This also means maths lessons can focus on that year group's new content.

These sessions are daily for 15 minutes.

See appendices for full retrieval plans.

Week	Addition / PV	Subtraction / PV	Multiplication	Division	Fractions	GMS
1	PV: value of digits, partition, compare, order (Y3-4)		Multiplying with 1 and zero (Y2)	Dividing by 1 and itself (Y2)	Tenths – fractions & decimals (Y5)	Vertical, Horizontal, Parallel, Perpendicular (Y3-4)
2	PV: rou (Y3	unding 3-4)	Short Multiplication (Y5)	Short Division (Y5)	Hundredths – fract & decimals (Y5)	Mass & Capacity (Y3,4.5)
3	Decimal Plac	ce Value (Y5)	Moving Digits (Y3,4,5)	Moving Digits (Y3,4,5)	Multiply fractions (Y5)	2D-3D shape + symmetry (KS1+Y3-4)
4	Negative Numbers in (Y3-		Scaled Facts (Y3-4)	Scaled Facts (Y3-4)	Multiply mixed numbers (Y5)	Length (Y3,4,5)
5	Mental Methods (Y3-4)	Mental Methods (Y3-4)	Multiplying with 1 and zero (Y2)	Dividing by 1 and itself (Y2)	Non-unit fractions of amounts (Y5)	2D & 3D shape + regular/ir (KS1+Y3-4)
6	Written Methods (Y3-4)	Written Methods (Y3-4)	Short Multiplication (Y5)	Short Division (Y5)	Equivalent fractions (Y5)	Pictograms & Bar/Line Charts (Y6)
7	Mental Methods inc decimals (Y5)	Mental Methods inc decimals (Y5)	Moving Digits (Y3,4,5)	Moving Digits (Y3,4,5)	Fraction-decimal basic equ (Y5)	Coordinates (Y5)
8	Written Methods inc decimals (Y5)	Written Methods inc decimals (Y5)	Scaled Facts (Y3-4)	Scaled Facts (Y3-4)	ID/compare/order unit/non-unit (Y3-4)	Pie Charts & Circles (Y6)
9	PV: value of digits, porde	partition, compare, r (Y6)	Long Multiplication (Y6)	Short Division (Y5)	Mixed into improper & vice-versa (Y3-4)	Translations & Reflections (Y5)
10	PV: rou (Y	unding (6)	Short Multiplication (Y5)	Short Division (Y5)	Fractions of amounts (Y5)	Reading Time (Y3-4)
11	Decimal Place Value (Y5)		Moving Digits (Y3,4,5)	Moving Digits (Y3,4,5)	Add/take fractions (Y3-4)	Angles (Y5)
12	Negative Numbers in (Y3-		Scaled Facts (Y3-4)	Scaled Facts (Y3-4)	FDP Equivalence (Y5)	Area & Perimeter (Y3,4,5,6)
13	Mental Methods (Y3-4)	Mental Methods (Y3-4)	Long Multiplication (Y6)	Short Division (Y5)	Multiply fraction & WN (Y5)	Translations (Y5)
14	Written Methods (Y3-4)	Written Methods (Y3-4)	Moving Digits (Y3,4,5)	Moving Digits (Y3,4,5)	FDP Equivalence (Y5)	Volume (Y5,6)
15	Mental Methods inc decimals (Y5)	Mental Methods inc decimals (Y5)	Scaled Facts (Y3-4)	Scaled Facts (Y3-4)	Multiply mixed numbers (Y5)	Triangles (area, angles) Y6

Fact Fluency Sessions

Fact fluency – what we call fingertip knowledge – is what makes maths accessible for all. We know that without this children cannot access and enjoy the wider maths curriculum.

To ensure fact fluency is not a barrier for any child, we have dedicated daily fact fluency sessions that ensure children gain a deep conceptual understanding of these facts, which leads to automaticity.

These sessions are daily and last for 15 minutes in each year group.

KS1 focus on addition/subtraction tables. LKS2 focus on multiplication/division tables.

UKS2 focus on applying these facts to wider mental strategies, thus retrieving the basic facts to working memory.

See appendices for full plans.

Year 2 Yearly Overview

	Week 1	Week 2	Week 3	Week 4	Week 5	Week 6	Week 7
Autumn 1	Stage 1 & 2	Stage 3	Stage 3	Stage 3	Stage 3	Stage 4	Stage 3
	(review)	Books 1 – 3	Books 4 – 6	Books 7 & 8	Book 9		Stage 4
		(review)	(review)	(review)	(review)		
	Subitising and partitioning	-One More, One Less -Two More, Two Less -Number 10 Fact families	-Five and A Bit -Know About Zero -Doubles and Near Doubles	-Number Neighbours -7 Tree 9 Square	Strategy Selection	Ten and A Bit	Gap teaching and consolidation
Autumn 2	Stage 5	Stage 5	Stage 5	Stage 5	Stage 5	Stage 5	
	Make Ten and Then:	Make Ten and Then:	Make Ten and Then:	Make Ten and Then:	Make Ten and Then:	Make Ten and Then:	i
	Addition	Addition	Addition	Subtraction	Subtraction	Subtraction	
Spring 1	Stage 5	Stage 5	Stage 5	Stage 5	Stage 5	Stage 5	
	More Doubles and Near Doubles	More Doubles and Near Doubles	More Doubles and Near Doubles	Adjusting	Adjusting	Adjusting	
Spring 2	Stage 5	Stage 5	Stage 5	Stage 6	Stage 6	Stage 6	
	Strategy Selection	Strategy Selection	Strategy Selection	Calculating with Multiples of 10	Two-Digit Numbers: Calculating with Ones	Two-Digit Numbers: Calculating with Tens	
Summer 1	Stage 6	Stage 6	5,000 101	1			
	Make the Next Ten and Then	Make the Previous Ten and Then	Teacher decision on use of sessions over period of KS1 SATs				
Summer 2	Stage 5	Stage 5	Stage 5	Stage 5	Stage 5	Stage 5	Stage 5
	Stage 6	Stage 6	Stage 6	Stage 6	Stage 6	Stage 6	Stage 6
	Small group gap teaching and consolidation	Whole class gap teaching and consolidation	Small group gap teaching and consolidation	Whole class gap teaching and consolidation	Small group gap teaching and consolidation	Whole class gap teaching and consolidation	Small group gap teaching and consolidation

Number
Sense
Maths

© Number Sense Maths 2022

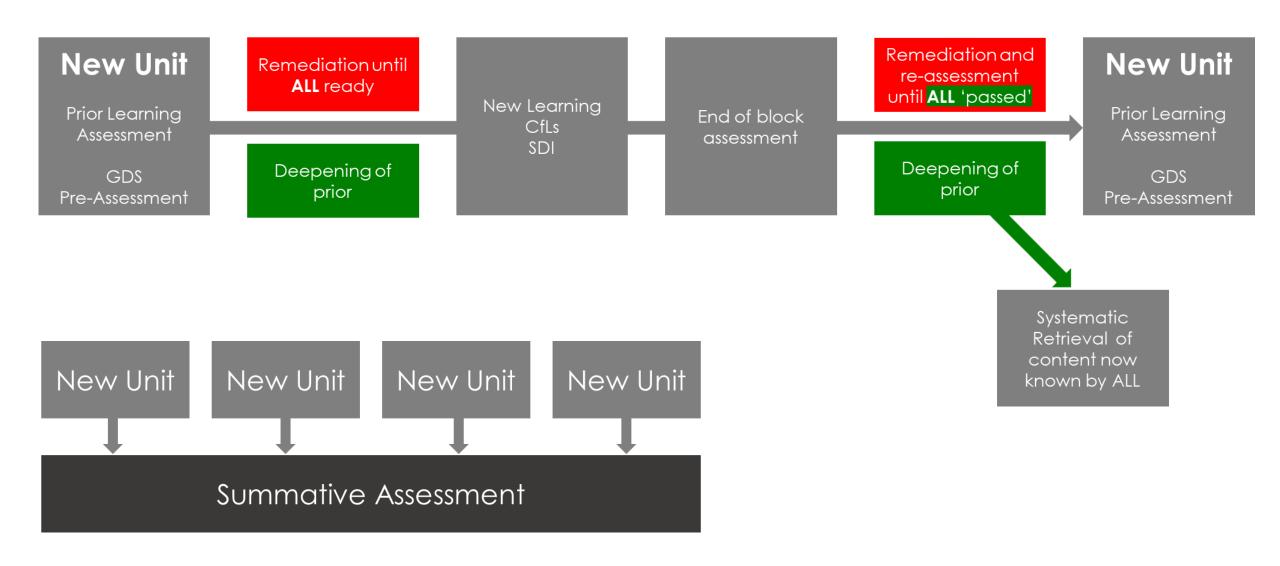
	Autumn 1	Autumn 2	Spring 1	Spring 2	Summer 1	Summer 2				
Year	Revision of +/- facts	x2, x10, x5	x4, x8	х3	x6	x12				
Year	Revision x2, x10, x5, x4, x8, x3, x6, x12	x9	x7, x11	Consolidation	Consolidation	Tables Check				
UKS	2	Multiplication Facts Division Facts Mental Strategies								



Assessment

All of our children can be mathematicians!

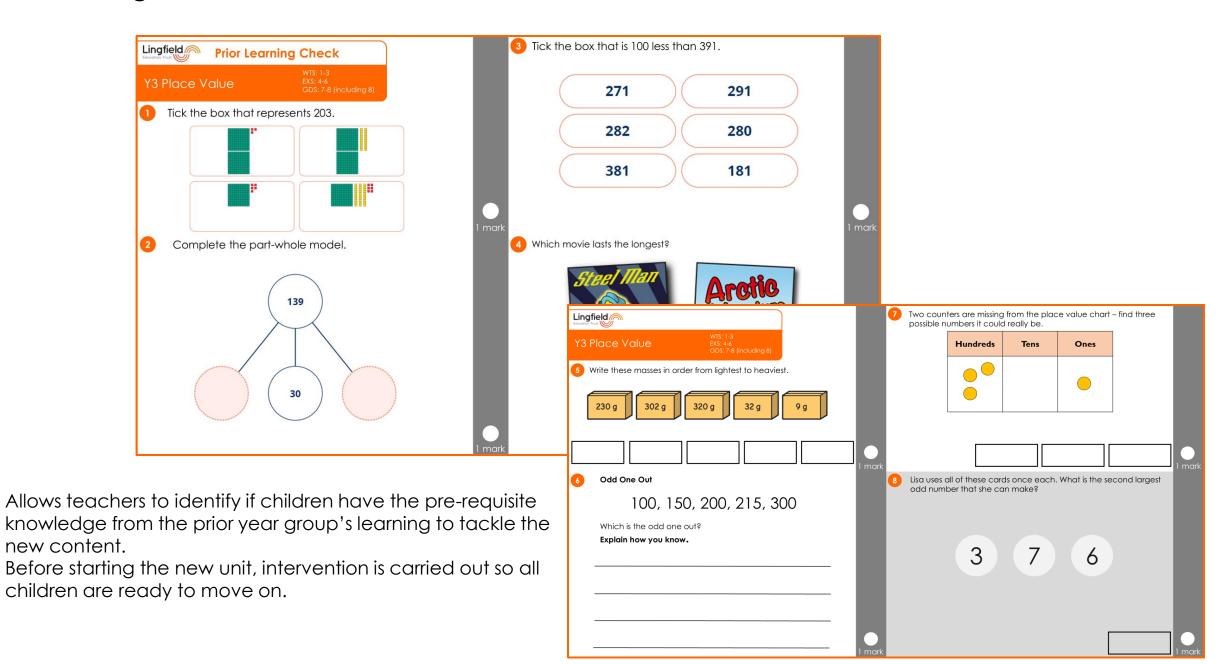
Assessment Model



Prior Learning 1-2-1 or group intervention until Before unit Check ready to access the new unit **GDS** Join whole class input for Before unit selected lessons **Pre-Assessment** Guided Group Within Lesson You do Phase Blocked v Interleaved Task Scaffold Observations & **End of Lesson** SDI Marking Block Pause & Stretch **End of Unit** Assessment Re-assessment Intervention Summative **End of Term** Curriculum Review Assessment Retrieval Observations SDI

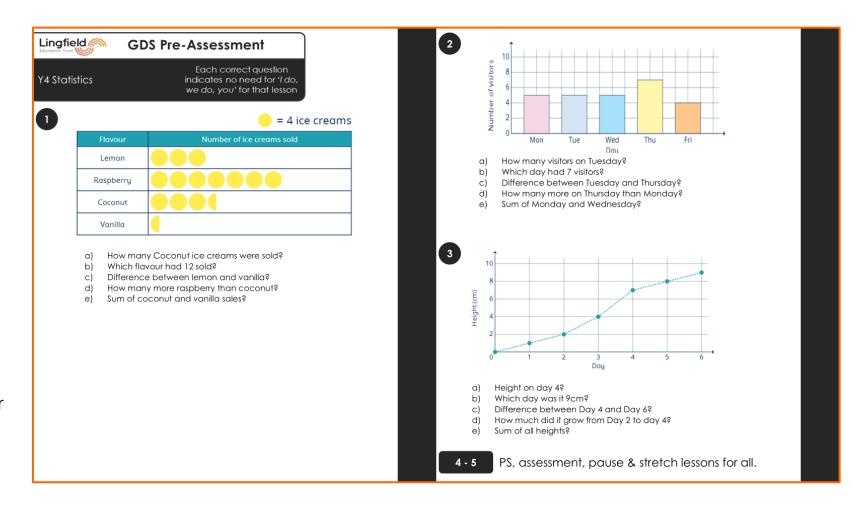
Layers of Assessment

Prior Learning Checks




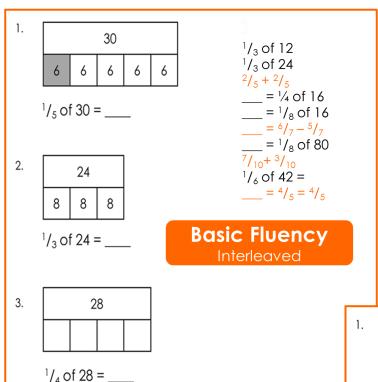
GDS Pre-Assessments

- Allow teachers to identify children who have enough maths understanding to tackle new learning without direct instruction using metacognitive strategies:
 - Discussions with their teacher about which upcoming content they found easy and therefore can tackle alone – this puts children in charge of their own learning.
 - Discussions with their teacher about which upcoming content they found challenging and therefore need to join the main teaching – this puts children in charge of their own learning.
 - For secure lessons children bypass the direct instruction phase and work independently monitoring their own success and areas to improve.
 - Children are trained to monitor whether they actually did actually need input and then rejoin the group mid-lesson if need be.
- This then leaves time within each learning step for these children to be exposed to deepening tasks from across the curriculum.

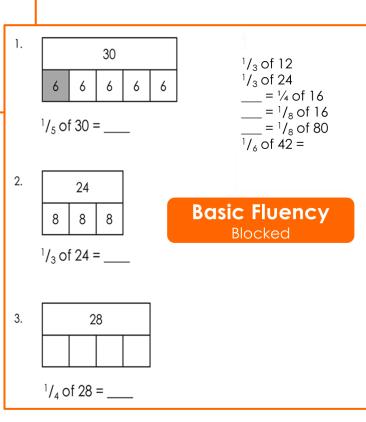


Within Lesson Assessment



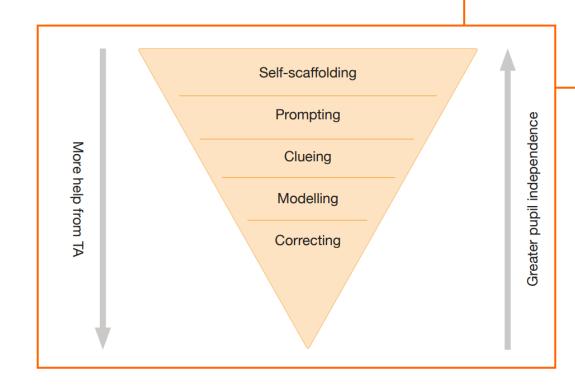


- After the teaching and modelling process, a 'you do' question completed independently and matching the full difficulty of the first task is used to signpost which children will work on the interleaved task and which will work on the blocked task (with support where required).
- This ensures all of the more confident mathematicians are stretched even in their basic fluency.
- This is all based on assessment in the lesson based on 'checks for understanding.'



End of Lesson Assessment

- Marking that identifies precise misconceptions to create a positive feeling for maths – lots of what I did was correct!
- Marking informs same day intervention (SDI) so all new learning is built on a secure understanding of previous learning.



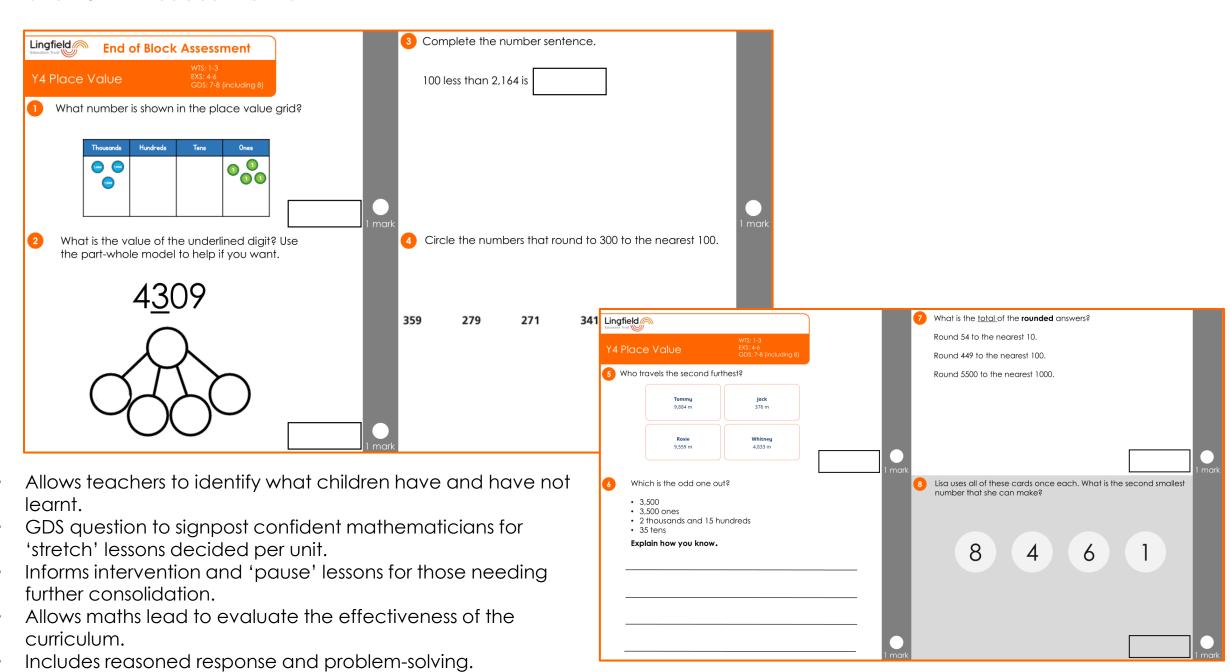
Misconceptions matter but don't signpost everything as a misconception!

Draw children's attention to 3/4

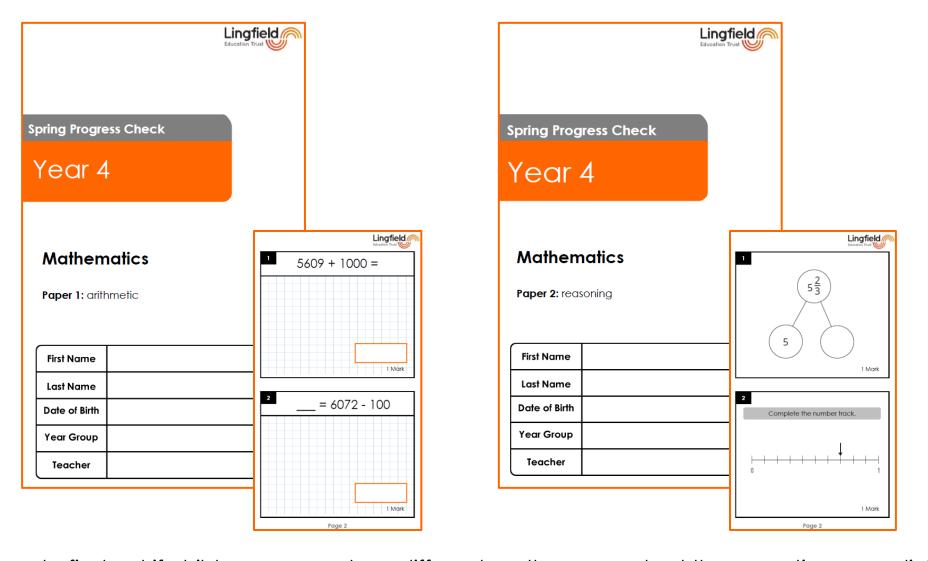
correct and only 1/4 not.

- SDI that fosters independence.
- Not just correcting but intervention to secure understanding before the next new learning.

End of Unit Assessments



End of Term Assessments



- Allows teachers to find out if children: can work on different maths concepts at the same time; can link their maths learning together and solve multi-step and multi-domain problems.
- Allows maths lead to evaluate the effectiveness of the curriculum.

	Automatically recall all addition and subtraction facts within 10
al dge	Automatically recall all addition and subtraction facts to 10
Factual Knowledge	Automatically recall all double facts to 10
E S	Automatically recall all halving facts from 10
	Automatically recall all 'ten and a bit' addition and subtraction facts
	Read numbers to 20 in numeral form
	Read numbers to 20 in word form
	Write numbers to 20 as numerals
e	Write numbers to 20 as words
Place Value	Partition numbers to 20 into tens and ones
ace	Compare numbers to 20 practically (without inequality symbols)
폺	Order three numbers to 20
	Know one more to 20
	Know one less to 20
	Identify odd and even numbers to 20
	Count forwards in ones to 100 from any given number
	Count backwards in ones from 100 from any given number
offing	Count a given amount from a larger group within 20
Counling	Count in 2s from zero
	Count in 10s from zero
	Count in 5s from zero
	Understand the symbols for addition and equals within equations (QA:AQ)
~	Use doubles as an addition strategy to 10
Addition & Subtraction Strategies	Use near doubles as an addition strategy to 10
Taje	Use 1 more as an addition strategy to 20
S uc	Use '10 and a bit' as an addition strategy to 20
acti	Can select the most efficient strategy for a given addition question
i di	Understand the symbols for subtraction and equals within equations (QA:AQ)
20	Understands subtraction structure of 'taking away'
lion	Use halves as a subtraction strategy from 10
√ddi	Use 1 less as a subtraction strategy from 20
,	Use '10 and a bit' as a subtraction strategy from 20
	Can select the most efficient strategy for a given subtraction question
	Recognise, name and describe the properties of common 2-D shapes
ing	Recognise, name and describe the properties of common 3-D shapes
nost	Compose shapes and talk about shape properties
Rec	Decompose shapes and talk about shape properties
Spatial Reasoning	Use every day mathematical vocabulary to describe position
Spo	Use every day mathematical vocabulary to describe direction
	Use every day mathematical vocabulary to describe movement

Mathematical Endpoints

To help bring all our assessment information together our maths curriculum has its own 'endpoints'.

	Identify the unit of repeat in repeating patterns (e.g. AB, ABC, ABBC)						
ern	Identify errors in repeating patterns						
Pattern	Recognise growing patterns						
	Identify errors in growing patterns						
	Know the days of the week						
v	Sequence events in chronological order using pr	recise mathematical language					
Measures	Understand the concept of length/height						
Vea	Understand the concept of mass/weight						
	Understand the concept of capacity/volume						
	Tell the time to o'clock						
los	Use ten frames effectively						
Mathematical Models	Use bar models effectively						
Moo	Use number lines for counting and place value of	accurately					
Wc	Uses Y1 precise mathematical vocabulary (see o	appendix)					
6	Respond mathematically to	What do you notice					
nin	what's the same, what's different?	explain which is the odd one out!					
Reasoning	explain why this correct/incorrect!	what went wrong?					
R	prove that x is true!	how would you improve x?					
_	Solve problems involving rules and patterns						
ing	Solve problems involving more than one possible	e answer					
Problem Solving	Solve logic problems						
	Solve real-life word problems	Solve real-life word problems					

er Depth	Children are described as being greater depth for areas of maths rather than maths as whole.						
	Solve more complex tasks with multiple steps	Generalise from findings and create rules/patterns to solve questions of a similar type					
	Solve problems that involve multiple mathematical concepts	 Complete metacognitive tasks, for example describing their approach, the easy parts and the difficulties 					
Greater	Use and compare a range of strategies and evaluate efficiencies	Create their own problems					
	Guide other pupils by teaching and modelling a concept	Use more precise mathematical vocabulary in their reasoning					

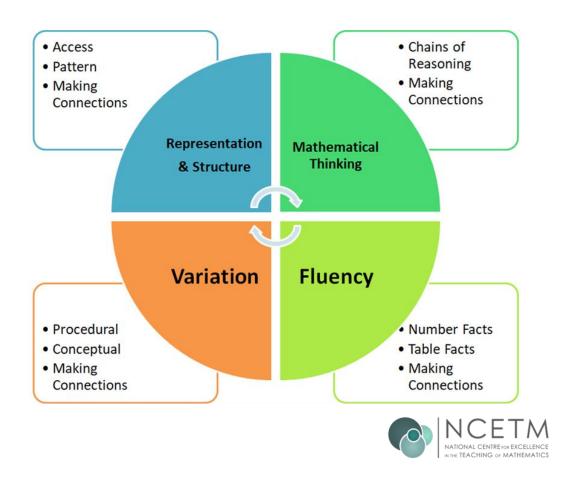


Pedagogy

All of our children can be mathematicians!

A fusion of the best of the mastery & cognitive science approaches





Cognitive Load Theory

Cognitive Load Theory is central to our curriculum and lesson design: we know that for our cultural belief - *all of our children can be mathematicians* - to be a lived reality requires that their working memory is not overloaded. Our approach to maths addresses this in several ways:

- Extraneous visual and auditory stimuli are removed where at all possible, for example lesson slides and tasks have only what is required on them and teachers say just what is needed.
- The curriculum is built around small steps.
- Our lesson delivery model (LDM) ensures children are taught key vocabulary and fact fluency before it becomes a barrier in the lesson.
- The LDM is built around a robust I do, We do, You do model so children are instructed in small steps.
- Varied fluency and variations are built in once the core concept has been secured using our chosen accessible representations and procedures.
- We never want fact fluency to be a barrier to wider maths competence and therefore we have daily, dedicated fluency sessions for all year groups.
- Likewise, we never want a lack of time to rush fluency or prevent problem-solving, therefore we have dedicated problem-solving lessons to ensure all children can be taught problem-solving, practise problem-solving and independently solve problems once fluency in an area has been secured.



Interleaving & Method Selection

To ensure our children are presented with the optimal amount of desirable difficulties our basic fluency tasks are designed with the principles of interleaving and method selection in mind.

As children regularly have to come off the lesson content question and attend to some interleaved content, they are constantly having to 'reload memories' of the lesson input – they can't just drop into routine.

For children, who may need further scaffold with the lesson content, we use our You Do lesson component to decide which children work on the 'interleaved' task and which work on the 'blocked' task until secure.

Based on research, interleaving is only used in KS2.

Basic Fluency: long multiplication

- a) 1111 x 11 =
- b) ___ = 2222 x 22
- c) 3233 x 23 =
- d) __ = 2233 x 32
- e) = 3234×34
- f) ___ = 6806 x 42
- g) ___ = 8786 x 67
- h) 9039 x 42 =
- i) 5678 x 49 =

Basic Fluency: long multiplication

- a) $1111 \times 11 =$
- b) ___ = 2222 x 22
- c) $9 \times 4 =$
- d) 3233 x 23 =
- $= 2233 \times 32$
- f) $43 \times 8 =$
- a) $4315 \times 6 =$
- h) 40 x 80 =
-) = 3234 x 34
- = 6806 x 42
- k) 3451 x 10 =
-) ___ = 8786 x 67
- m) 9039 x 42 =
- n) 45.2 x 20 =
- o) $\frac{2}{5} \times 4 =$
- p) 5678 x49

Basic Fluency: long multiplication

- a) 1111 x 11 =
- b) ___ = 2222 x 22
- c) A rhombus has ___ right angles
- d) 3233 x 23 =
- e) __ = 2233 x 32
- f) $4307m = ___km$
- a) $4315 \times 6 =$
- h) 3.52pm in 24hr time = ____
-) ___ = 3234 x 34
- $= 6806 \times 42$
- k) A rectangle measure 24m by 6m what is its perimeter?
- I) = 8786 x 67
- m) 9039 x 42 =
- n) ___ = 456.2 + 3.986
- o) $\frac{2}{5} \times 4 =$
- p) 5678 x49



Spaced Retrieval Practice

The simple view of memory tell us that in order for learning stored in the long-term memory to be retained and not decay, it needs to be regularly retrieved from this storage.

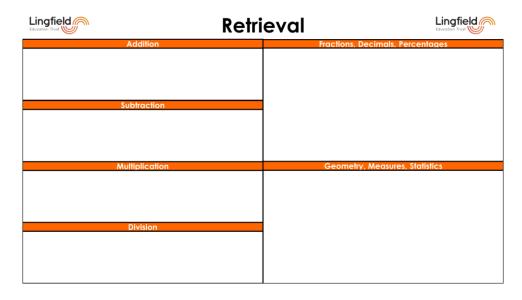
To ensure that all of the key learning from our curriculum is retained, we have a systematic plan for spaced retrieval. This means that key knowledge/skills are retrieved on a planned cycle.

We have also allowed research to guide us in terms of who does retrieval, when and how:

- In order for us to know what every child knows, children complete retrieval tasks individually.
- It is the act of thinking that causes retrieval and so children complete retrieval independently retrieval is more effective than a reminder.
- Our retrieval sessions are separate to our main maths lessons to ensure the narrative flow of lessons is not disturbed as this can increase cognitive load. This also allows us to unpick any misconceptions as the main maths lesson time is not affected.
- Each time a piece of knowledge/skill is retrieved on the cycle, it is brought back using a slightly different prompt thus further strengthening the memory.

To help manage cognitive load with younger children, KS1 are presented with one retrieval question at a time, that they do individually and independently.





Spaced Learning

Addition/subtraction and multiplication/division table facts are crucial to children enjoying maths and being successful at it. We recognize that typical approaches, which are based around a one-off two-week block of work, are not effective in ensuring all children learn all of these facts to automaticity. The cognitive load is too high.

We have applied the concept of spaced learning to our fact fluency with children developing a deep conceptual understanding that leads to automaticity over a greater amount of time.

© Number Sense Maths 2022

Year 2 Yearly Overview							
	Week 1	Week 2	Week 3	Week 4	Week 5	Week 6	Week 7
Autumn 1	Stage 1 & 2	Stage 3	Stage 3	Stage 3	Stage 3	Stage 4	Stage 3
	(review)	Books 1 – 3 (review)	Books 4 – 6 (review)	Books 7 & 8 (review)	Book 9 (review)		Stage 4
	Subitising and partitioning	-One More, One Less -Two More, Two Less -Number 10 Fact families	-Five and A Bit -Know About Zero -Doubles and Near Doubles	-Number Neighbours -7 Tree 9 Square	Strategy Selection	Ten and A Bit	Gap teaching and consolidation
Autumn 2	Stage 5	Stage 5	Stage 5	Stage 5	Stage 5	Stage 5	
	Make Ten and Then: Addition	Make Ten and Then: Addition	Make Ten and Then: Addition	Make Ten and Then: Subtraction	Make Ten and Then: Subtraction	Make Ten and Then: Subtraction	
Spring 1	Stage 5	Stage 5	Stage 5	Stage 5	Stage 5	Stage 5	
	More Doubles and Near Doubles	More Doubles and Near Doubles	More Doubles and Near Doubles	Adjusting	Adjusting	Adjusting	
Spring 2	Stage 5	Stage 5	Stage 5	Stage 6	Stage 6	Stage 6	
-	Strategy Selection	Strategy Selection	Strategy Selection	Calculating with Multiples of 10	Two-Digit Numbers: Calculating with Ones	Two-Digit Numbers: Calculating with Tens	
Summer 1	Stage 6	Stage 6					
	Make the Next Ten and Then	Make the Previous Ten and Then	Teach				
Summer 2	Stage 5	Stage 5	Stage 5	Stage 5	Stage 5	Stage 5	Stage 5
	Stage 6	Stage 6	Stage 6	Stage 6	Stage 6	Stage 6	Stage 6
	Small group gap teaching and consolidation	Whole class gap teaching and consolidation	Small group gap teaching and consolidation	Whole class gap teaching and consolidation	Small group gap teaching and consolidation	Whole class gap teaching and consolidation	Small group gap teaching and consolidation



	Autumn I	Autumn 2	Spring I	Spring 2	Summer I	Summer 2		
Year 3	Revision of +/- facts	x2, x10, x5	x4, x8	х3	x6	x12		
Year 4	Revision x2, x10, x5, x4, x8, x3, x6, x12	x9	x7, x11	Consolidation	Consolidation	Tables Check		
UKS2	Multiplication Facts Division Facts Mental Strategies							

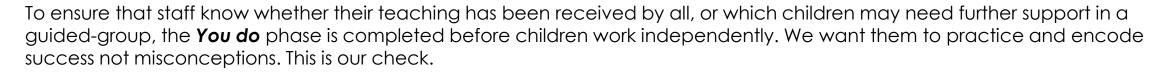
Direct Instruction & Enquiry

Direct instruction using an *I do, We do, You do* model lies at the heart of our system of the transfer of expertise.

New content is delivered through direct modelling in the *I do* phase.

Further expertise is then transferred through the **We do** phase, where teachers and children work together in a **faded scaffolding** way on a concept or skills. Rich reasoning questions lie at the heart of this teacher-child phase.

Following this children work collaboratively on the learning with guidelines and roles so that both participants are active learners.



Based on research we have a discussion component early on in our lesson deliver model (LDM) that allows children to **enquire** and discover – through a clever prompt - what the new learning for the day is and why it is important – we find that children alighting on this themselves is really effective at engaging all learners as they have found their own purpose – something they do not yet know.



do We do You do

Our Mastery Approach To Maths

Coherence

• The precise ordering of content in our curriculum, acts as scaffolding for our children in itself.

Fluency

- Fact fluency is developed within maths lessons but also within additional, daily fluency sessions. In these sessions, a deep conceptual understanding is developed using a range of manipulatives and visual representations. To ensure this leads to automaticity, daily automaticity practice is built into maths lessons and automatic recall is assessed every half-term.
- To ensure our children are truly fluent, our maths lessons are structured in a way that children have to apply their fluency to a range of variations and varied fluency prompts.



Variation

• In order to ensure too much variation early on does not lead to cognitive overload, our lessons are structured in a way that children work on what we decide is the most accessible representation/procedure to initially learn a concept/skill. Immediately after this, children work on a range of variations to strengthen their understanding. This initial 'basic fluency' phase tightly matches the direct instruction and working wall scaffold. The 'varied fluency' phase also allows us to pair this new learning with other areas of maths to build connections, for example comparison questions presented on a bar chart.

Representation & Structure

• Concrete resources are used to introduce new concepts in each year group of school, as they help children expose the structure of maths, for example our children use a tens frame to see how 7 + 4 can be represented as 7 + 3 to make a new ten leaving the 1 as a bit for ten and a bit as 11. When manipulatives are first introduced, specific lessons are planned to teach how to actually use the, before they are paired with mathematical content. We also know that for each piece of learning 'concreteness fading' needs to be applied so children can ultimately work without scaffold.

Mathematical Thinking

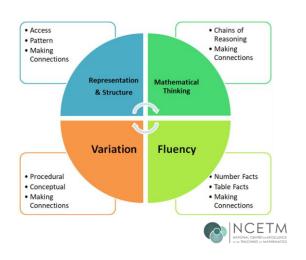
We view reasoning as 'reasoning throughout' not as an end of lesson task. Children are asked to reason throughout maths lessons, including how new learning links to old, reasoning with the precise mathematical vocabulary taught and about how to tackle problems. To ensure all children are taught how to be problem-solvers, practice being problem-solvers and acts as independent problem-solvers, we have dedicated problem-solving lessons when a concept/skill has been secured.

Fact Fluency – Never A Barrier!

As a school we run a dedicated fact fluency program to support our main maths curriculum to ensure that fact fluency is never a barrier to our children's wider maths development.

These sessions run for 15 minutes daily and embed a deep conceptual understanding of these facts though the use of manipulatives. This is then turned into automaticity using our mental maths/fact fluency starters and half-termly fluency checks. The data from these fluency checks is then used to inform precise, targeted intervention.

Whole-School Fact Fluency Program							
EYFS	KS	51	LKS2		UPKS2		
Subitising & Number Composition	Addition & Subtraction Tables		Multiplication & Division Tables		All Tables, Scaled Tables, Mental Calculations		
Number Sense Mastering Number White Rose FB	Not Bridging 10	Bridging 10	x2 x10 x5 x4 x8 x3 x6 x12	x9 x7 x11	LET Mental Maths Program		

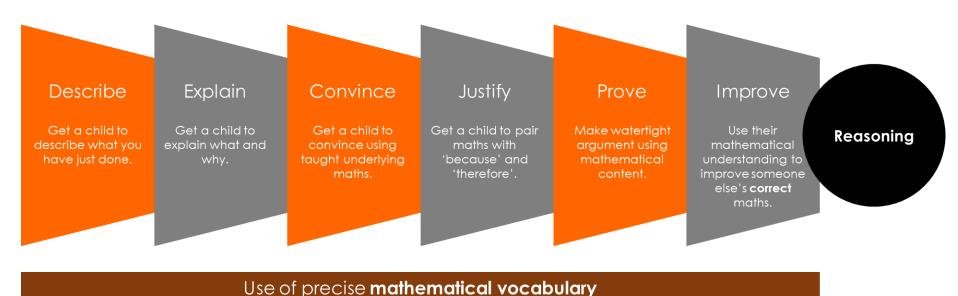


Systematic Teaching of Reasoning

To ensure that our children are proficient in reasoning about mathematics, we have a rigorous, systematic approach:

- Precise mathematical vocabulary is directly taught, practised and applied
- Reasoning prompts are introduced one-at-a-time so children master each before learning new structures. When each is secure, variation in prompts is added.
- Over the course of a week during this learning phase, initial days are build around verbal responses to ensure children can speak it before writing it and then later in the week written responses are worked on.
- The aim is that this systematic approach allows all children to be able to reason effectively in verbal and written form using a range of reasoning structures.





Our key reasoning prompts are used to frame discussions in other subjects too. The rationale is that as our children develop comfort and competency with the reasoning sentence frames in other contexts, when they are asked them apply them to novel maths ideas, they only have to use working memory on the maths.

Systematic Teaching of Reasoning

Structured **verbal** practice

Monday	Tuesday	Wednesday	Thursday	Friday	Discussion Opener	
What's the same? What's different?						
Odd one out?	Odd one out?	Odd one out? Odd one out?		Odd one out?	Previously taught and practised	
Always, sometimes, never?	Always, sometimes, never?	Always, sometimes, never?	Always, sometimes, never?	Always, sometimes, never?	reasoning structures are kept fresh and	
What went wrong?	revisited through use in discussion starters. For example, in week 2 what's the same/different can be used.					
Convince me is correct/not						
Prove that						
Improve	Improve	Improve	Improve	Improve	De osea.	
					ı	



In the first Autumn Term, we remove variation so we can add it add the right time. Each week a new reasoning structure is taught and practised moving from structured verbal work to structured written work. The next week a new structure is introduced.

Structured written practice

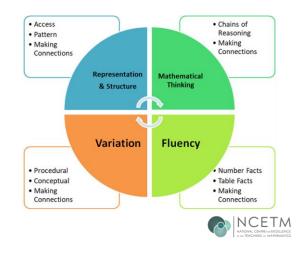
Structures learnt in previous weeks are kept refresh and revisited in the discussion opener of each lesson.

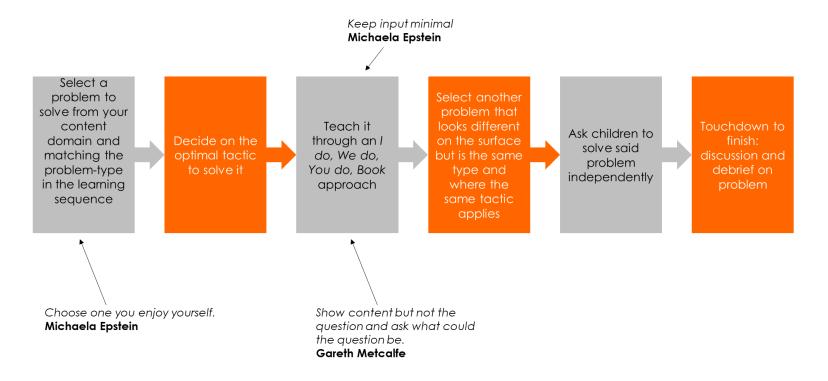
After Autumn Term 1, variation in structures and can be introduced at the right time so all can do it.

We know a mixed bag from day one will exclude some children who can actually do it!

Direct Teaching of Problem-Solving

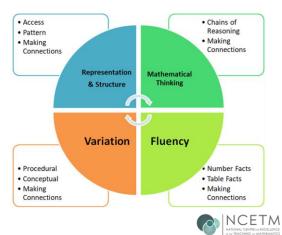
- All children are taught a full range of problem-solving skills; all are exposed to a range of problem-types; all practice a range of skills; and all independently apply learnt skills.
- Problem-solving is taught when underlying content is secure.
- We have a specific LDM for our dedicated problem-solving lessons that ensures it is a problem-solving approach for all.
- Problem types are built into learning sequences to ensure children are systematically taught each skill, each year.
- Based on National Curriculum guidance, KS1 children do less problem-solving. Year 1 are introduced to it in Spring and then just one lesson per block is planned for in KS1 to ensure fluency takes precedent.
- As children progress through school they are exposed to a wider range of problem types linked to units of work.
- Alongside this, each year group has one half-termly generic problem-solving skills lessons with the aim being that these skills can then be further applied in content-based problem-solving lessons.





Direct Teaching of Problem-Solving

Open-ended problems	Real-life word problems	Working backwards	More than one possibility	
Problems with multiple steps	All possibilities	Problems with multiple domain content	Investigations	
Spotting patterns and rules	Visual Problems	Logic	As a general rule of thumb, a numerical value or values will be the desired outcome.	



Problem-Solving Skills

The underlying problem-solving skills to teach are:

- Term 1: Trial and Improvement... Resilience
- Term 2: Systematic approach
- Term 3: Working collaboratively
- **Term 4:** Finding starting points
- Term 5: Visualising
- Term 6: Conjecturing & Generalising

Y1	Rules & Patterns	More than 1 Possibility	Visual problems	Logic	ReaHife Word						
Y2	Rules & Patterns	More than 1 Possibility	Visual problems	Logic	Real-life Word	Working Backwards					
Y3	Rules & Patterns	More than 1 Possibility	Visual problems	Logic	Real-life Word	Working Backwards	Open Ended				
Y4	Rules & Patterns	More than 1 Possibility	Visual problems	Logic	ReaHife Word	Working Backwards	Open Ended	Multi-Step			
Y5	Rules & Patterns	More than 1 Possibility	Visual problems	Logic	Real-life Word	Working Backwards	Open Ended	Multi-Step	All Possibilities	Multi- Domain	Investigation
Y6	Rules & Patterns	More than 1 Possibility	Visual problems	Logic	ReaHife Word	Working Backwards	Open Ended	Multi-Step	All Possibilities	Multi- Domain	Investigation

GDS & SEND



cational Needs

Mathematics for ALL

In order to support children with SEND in meeting the ambitious curricular goals, we apply a range of specific support, adaptation and modification methods, specific to the child and their needs. These could include:

- Use of maths manipulatives both physical and electronic to progress learning from concrete to pictorial to abstract - most maths is quite abstract and this presents a challenge for SEND pupils.
- Use a consistent range of manipulatives at first so pupils have a go to resource that they know well before using a wider range.
- Reduce the cognitive load required for tasks (minimising the amount of steps, simplifying the recording, not overloading with non-essential information)
- Reduce the amount the amount of reading required and ensure decoding levels match the
- · Ensure reading aspects of maths have improved accessibility, including larger font, bolds, the use of different colours and avoiding italics (Simpler versions of text so that reading materials match the child's reading ability)
- Pre-teaching of pertinent vocabulary will support learning, as well as having clear displays and/or points of reference for the children to remember and use vocabulary correctly.
- Use of additional adult when possible
- Splitting teaching and tasks up into smaller steps: teach a step of learning and do tasks linked to it and then do the next steps - avoiding all teaching and all tasks at once.
- Pay extra attention to the grading of difficulty of the work only add one extra element of challenge at a time, for example carefully moving from no exchanging, to some, to lots, to exchanging from zeros in column subtraction.
- Slowed down pace of learning and use of consolidation, for example lots of work on basic skills and varied fluency before reasoning and problem solving
- When even the basic fluency mentioned above is too challenging then, where necessary, differentiated outcomes and tasks.
- When SEND pupils do access reasoning and problem solving use sentence stems/starters to
- Use modified scientific resources (e.g. thermometer, measuring containers, scales)
- Mixed ability groupings/paired work/peer support
- Task targets/clear success criteria
- Visual stimuli/hooks- turn abstract in to concrete
- Constructive working atmosphere research suggests quieter atmospheres aide maths

· Pre-teaching of pertinent vocabulary will support learning, as well as having clear displays

- and/or points of reference for the children to remember and use vocabulary correctly.
- Pre-teaching vocabulary, vocabulary maps/word banks Use of visuals to support understanding of key concepts
- Use of own communication methods / aids such as PECS, Makaton, writing, drawing
- Use of sentence stems to frame answers
- Allow verbal responses where necessary

To ensure all of our children are supported and challenged to the highest possible standard, our maths curriculum and pedagogy meet all of the standards of **LET** curriculum for all.

Needs ALL | Educational ecial

ŏ

 \overline{S}

- Use of maths manipulatives both physical and electronic to progress learning from concrete to pictorial to abstract – most maths is quite abstract and this presents a challenge for SEND pupils.
- Use a consistent range of manipulatives at first so pupils have a go to resource that they know well before using a wider range.
- Awareness of sensory needs, modification of learning environment (light, sound, seating)
- Modifying visual sources, e.g. pictures, text
- Written sources may be converted to auditory form
- Provide activities that require movement for pupils who learn best through doing and for pupils who find it difficult to sit still for long periods - e.g. role-play, using the interactive whiteboard with pupil involvement.
- Pre-teach of concepts so pupils feel confident about the lesson to help avoid maths anxiety.
- Agree with pupils before lesson about answering group questions to avoid pupils feeling being
- · Pre-emptive pre-teach sessions for when the teaching of the curriculum and personal beliefs may conflict.

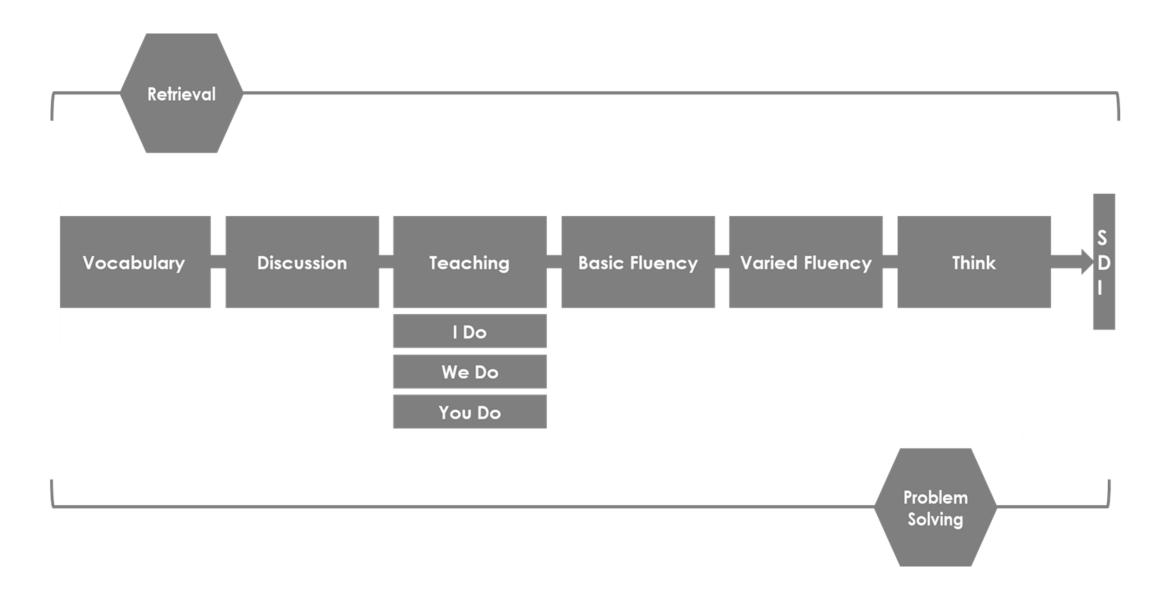
Some children show skill, knowledge or aptitude above that which is typically expected for their subject, for their age. It is important that these children are afforded the opportunity to shine.

- Greater Depth Maths expectations are clearly stated at individual objective level through the Trust exemplification materials and mini assessments tasks.
- Pupils can demonstrate all elements of Y6 expected outcomes in a range of contexts and types of problems solving (measurement, time, word problems, logic puzzles, finding all possibilities, true/false, finding and describing patterns and sequences)
- Pupils can solve more complex tasks with multiple steps.
- Pupils can solve problems that involve multiple mathematical concepts, for example having to convert between units before being able to solve a problem and then back afterwards.
- Pupils can solve open-ended problems, where there are multiple possibilities.
- Pupils can generalise from findings and create rules/patterns to solve further questions of a similar type, for example pupils may notice that the corners of triangles total 180°, those of guadrilaterals total to 360° and so those with five sides would total a further 180° to make 540°.
- Pupils can solve a problem / answer a question using a range of strategies not just one.
- Pupils can guide other pupils to age-related expectations by teaching and modelling a
- It is important to note that while pupils working at a greater depth of understanding should be able to apply their existing knowledge to solve new ones, there is also a place for teaching such pupils the strategies needed to solve more complex problems.

Able Most /

ndicators that children may age related expectations

Our Lesson Delivery Model That Brings It Together





EYFS

All of our children can be mathematicians!

Maths in EYFS

Dedicated maths area that had chances to revisit the key areas of early maths (matching, sorting, ordering, comparing, patterning, spatial reasoning.

Also lots of maths picture, story books available in said area

Culture... to make lovers of maths Curriculum (as detailed as primary) Reasoned Introduction... wonderings (valued wonderings) Direct Instruction (ideally in a circle) Focused, adult-led Maths play Purposeful, adult-initiated maths play built around Shrec Child initiated, free play using the maths

Lots of chances for fine motor skills – this is a real barrier for some of our Y1 chn in terms of pencils and manipulating manipulatives!

Simple shared whiteboard system to note who still needed to experience an area or had a gap to address

We know our target group and WE FIND THEM!

Maths in EYFS

- Direct mathematical teaching
- Play-based consolidation, intervention and stretch in areas

Mathematical Routines

- Register on five frames
- Snacks from 5 frames
- Paying for snacks
- Tidying up through shadowing
- Count in lines

Mathematical Input

- Subitising starter
- Sat in circle
- Direct teaching
- Discussion
- Reasoning
- Choral recital
- No opt outRelatively short
- Teach how to use areas
- Master the Curriculum with a daily NS key skills starter in YN
- WR Maths with a daily NS key skills starter in YR

Maths Through Provision (in and out)

Content Linked Always Out Maths

- Defined areas
- Engaging, lovely, enticing areas
- Activities directly linked to the input some via adult some independent as you have taught the play
- Vocabulary on boards for adults

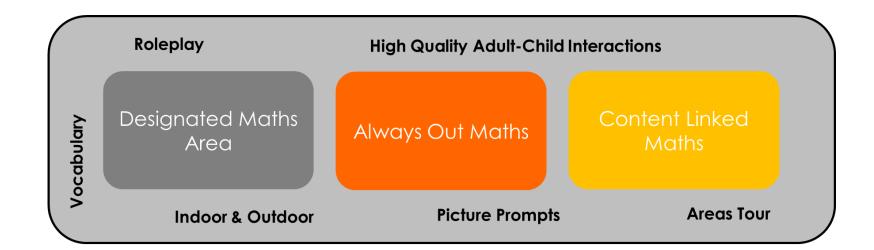
Maths area used for

- further focus group teaching **while others play maths**
- Tracking of areas

- Spatial awareness
- Sorting
- MatchingOrderina
- Comparing
- Patterning
- SubitisingCounting
- Number composition
- Picture prompts


Assessment

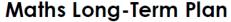
- Shared SDI board
- Areas
 Tracking
- LET Trust
 Ready
 Documents



- Mathematical play based on unit of work
- Patterning and spatial awareness play always provided

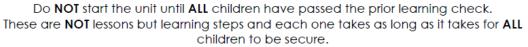
Curriculum Detail & Support... the same as the rets of school!







Matching



Do NOT move on to the next learning step until ALL children can do it. The unit takes as long as it takes for ALL children to pass the teacher assessment at the

Do NOT move onto the next unit until ALL children pass the teacher assessment at the end.

Learning Steps

Prior learning check (see learning trajectories) & remediation/deepening of prior

Matching buttons

Matching shoes

Matching models

Matching number shapes

Matching handprints and sizes

Teacher Assessment

Pause & Stretch: re-assessment & deepening as required



Assessment



Educational Programme:

Developing a strong grounding in number is essential so that all children develop the necessary building blocks to excel mathematically. Children should be able to count confidently, develop a deep understanding of the numbers to 10, the relationships between them and the patterns within those numbers. By providing frequent and varied opportunities to build and apply this understanding - such as using manipulatives, including small pebbles and tens frames for organising counting - children will develop a secure base of knowledge and vocabulary from which mastery of mathematics is built. In addition, it is important that the curriculum includes rich opportunities for children to develop their spatial reasoning skills across all areas of mathematics including shape, space and measures. It is important that children develop positive attitudes and interests in mathematics, look for patterns and relationships, spot connections, 'have a go', talk to adults and peers about what they notice and not be afraid to make mistakes.

To ensure **all** of our youngest children in EYFS have the best possible start to their maths education, our maths EYFS curriculum meets all of the standards of **LET trust-ready documentation**.



"The learning process is something you can incite, literally incite, like a riot."



Early Years Expectations: Nursery Trust Ready

Mathematics



Area of <u>Learning</u>: Mathematics

Summer Term N2 (N2+)

By the end of the Summer term N2 children should be able to...

- Subitise up to three objects (fast recognition without counting)
- Recite numbers past 5 by rote and with visual aid e.g number track with picture to match each numeral
- Count back from 5 to 0 by rote
- Hold fingers up correctly for each number to 5 when counting orally.
- Count on in 1s from any number up to 5 visual aid and fingers
- Chant rhymes and songs involving numbers to 5 and beyond, e.g., 1,2,3,4,5 once I caught a fish alive
- Recognise numerals 0-3
- Counting one-to-one correspondence to 3 how many? (1:1 principle)
- Counting one-to-one correspondence to 3 give me? (1:1 principle)
- Know that the order in which objects are counted doesn't affect the total e.g left to right or right to left ... (order irrelevance principle)
- When counting objects, Say one number for each item in order e.g 1,2,3 ... (stable order principle)
- Know that the last number reached when counting a small set tells you how many there are (cardinal principle)
- Know that anything can be counted to 3, for example drum beats, claps, pictures in a book, large objects and tiny... (Abstraction principle)
- Link numerals and amounts to up to 3 by matching objects to the number
- Experience the language of zero meaning nothing through play and every day practical activities, e.g., there are no oranges left in the bowl
- Display an understanding of the composition of numbers to 3, practical part whole model
- Practical exposure to quantities, more/fewer, eg, snack time.
- Be able to recognise and name numicon pieces for 1, 2, 3,4 and 5
- · Say some common shape names, e.g., circle, square, rectangle, triangle
- Talk about and explore 2D and 3D shapes using informal language sides, corners, straight, flat, round
- Sort by a given criteria.
- . Understands and uses the language of position, e.g., on, inside, next to, under, over, in front, behind through play, for example a doll's house or garage
- Create their own spatial patterns showing some organisation or regularity.
- Make models in the block area and respond to practitioners using the vocabulary can you make it taller? Shorter? Longer?
- In meaningful contexts, find the longer or shorter, heavier or lighter and more/less full of two items
- Recognise and discuss patterns on clothes, in nature and in the environment, e.g., stripes, spots, checks, etc.
- Notice and correct an error in a repeating pattern show AB patterns correct and incorrect
- Recall a sequence of events in everyday life and stories
- Begin to use time words such as now, then.
- Begin to sing days of the week introduce yesterday and tomorrow

Spring Term N2 (N2=)

By the end of the Spring term N2 children should be able to...

- Recite numbers up to 5 and beyond with support Adult to model counting at all times in the school day, for example lining up, giving out fruit...
- Begins to point, touch or move each item, saying one number name for each item 1, 2, 3 (stable order principle) whilst playing
- Begin to recognise numbers which are familiar to themselves.

- Continue work on conceptual subitising, what do you notice? What do you see?
- Chant rhymes and songs involving numbers, e.g., five speckled frogs
- Show fingers for numbers to 5 with support whilst counting or singing number songs
- · Becoming familiar and aware of (through play) the key mathematical resources, including: numicon, counters, tens frames and cubes
- Compare two small groups of objects, saying when there are the same/different number of objects in each group, e.g., 'You've got two, I've got two. Same!'
- Play with and begin to name some common shapes, e.g., name circle, square
- Respond to both informal and common shape names, e.g., find something pointy, twisty, wiggly, bumpy, heart, star, flower, straight, wavy, bent
- Classify and sort shapes by a given criteria, for example big circles and small circles
- Begin to understand and respond to the language of position, e.g., on, inside, next to, under, over, in front, behind playing with practitioner and following
 instructions
- Show an awareness of what's happening now and what is happening next through every day activities, getting dressed first socks then shoes
- Create and extend AB patterns, e.g., stick, leaf, stick... red, blue, red ... movement patterns clap, stamp ...

Autumn Term N2 (N2-)

By the end of the Autumn Term N2 children should be able to...

- Shows an interest in numbers through games and playful activities
- Begin to say the number names, some of which are in the right order (rote counting)
- Begin to count on their fingers to 3
- Compare amounts saying which has more or the same
- Listen and enjoy number songs and rhymes join in with some parts e.g finish the line of song, fill in missing parts
- Explore how things look from different viewpoints including things that are near or far away
- Explore differences in size, length, weight and capacity which one is longest? Heaviest? Full? Empty?
- Predict, move and rotate objects to fit the space or create the shape they would like (inset puzzles and pattern blocks)
- . Begin to understand some talk about immediate past and future before, now and next
- Join in with simple patters in sounds, objects, games, stories, dance and movements, predicting what comes next

N1 (N1+)

By the end of the Summer Term N1 children should be able to...

- Listen to, enjoy and begin to sing counting songs such as '10 Green Bottles', '1, 2, Buckle My Shoe' and '1, 2, 3, 4, 5, Once I Caught a Fish Alive' as a means to
 develop early counting
- Join in with listening to books and stories involving numbers, for example My Three Book, and join in with naming numbers in the book
- Talk about numbers around them, for example from door numbers, and begin to know that numbers are part of everyday life
- Say some counting words, engaging in counting-like behaviour, making sounds and pointing or saying some numbers possibly in sequence
- Begin to learn about shapes by having fun exploring a range of resources including: 2d shapes, 3d shapes and blocks to create their own simple structures and arrangements
- · Begin to explore capacity by selecting, filling and emptying containers
- Begin to compare and recognise changes in number of things, using words like more, lots of, same
- . Show interest in what happens next using the pattern of everyday routines, including times of the day such as, meal times or home time



Educational Programme:

Developing a strong grounding in number is essential so that all children develop the necessary building blocks to excel mathematically. Children should be able to count confidently, develop a deep understanding of the numbers to 10, the relationships between them and the patterns within those numbers. By providing frequent and varied opportunities to build and apply this understanding - such as using manipulatives, including small pebbles and tens frames for organising counting - children will develop a secure base of knowledge and vocabulary from which mastery of mathematics is built. In addition, it is important that the curriculum includes rich opportunities for children to develop their spatial reasoning skills across all areas of mathematics including shape, space and measures. It is important that children develop positive attitudes and interests in mathematics, look for patterns and relationships, spot connections, 'have a go', talk to adults and peers about what they notice and not be afraid to make mistakes.



"The learning process is something you can incite, literally incite, like a riot."

Early Learning Goal: Mathematics | Number

Children at the expected level of development will:

- Have a deep understanding of number to 10, including the composition of each number;
- Subitise (recognise quantities without counting) up to 5;
- Automatically recall (without reference to rhymes, counting or other aids) number bonds up to 5 (including subtraction facts) and some number bonds to 10, including
 double facts.

Progression towards the Early Learning Goal

Rt By the end of the Summer term children should be able to...

- Recognise and read numbers to 10 including when not in order and show that they
 understand the relationship between them
- Display a deep understanding of the composition of numbers up to 10, (e.g. make 10 in different ways and combinations using manipulatives/objects)
- Display accurate 1:1 correspondence to 10, using concrete apparatus then visually
- Confidently count to 10
- Match numeral to quantity up to 10 inc. out of sequence
- Subitise to 5 (conceptually and perceptually)
- Understand 1 more and 1 less for numbers to 10
- Mentally recall number bonds up to 5 without apparatus and up to 10 (with apparatus if needed)
- Calculate addition bonds and subtraction facts to/within 10 using apparatus and/or number track if needed (i.e. by using 2 sets of objects) – link to 1:1 correspondence
- Know that addition and subtraction are related (practically through the language of part whole)
- Mentally, quickly recall all doubles to 5 (i.e. double 1, 2, 3, 4, 5)

Other areas to consider...

- Make sensible estimates within 10 and beyond using subitising if possible or counting to check
 - Use the vocabulary (link to C&L) of addition and subtraction in practical contexts and in discussion part, whole, altogether, take away, more than, less than to 10 inc. comparison of quantities
- Recognise numerals of personal significance (ie. age, number in family, numerals on clocks, door numbers, etc),
- Know which month/day comes before/ after a given month/day
 Understand largest, most, smallest, least, fewest and numbers
- Understand largest, most, smallest, least, fewest and numbers beyond 10—'Order and compare 3 objects according to length, height, mass link to SSM
- Form the digits 0-9 accurately
- Introduce writing the digits 0 9 in squares (Year 1 ready)
- Recognise the verbal abbreviation for ordinal numbers and relate
- this to date of own birthday (e.g. 9th of May), months of year 1st, 2nd- and finishing positions in a race. Link to SSM)
- Link ordinal numbers to months/days of week 1st 2nd (K) ...link to SSM
- Subitise beyond 5 (conceptually and perceptually) dots on a dice, numicon piece, ten-frame, pebbles, etc,

R= By the end of the Spring term children should be able to...

- Recognise and read numbers to 8 including when not in order with the aid of a number track, picture clues
- Accurately use 1:1 correspondence with concrete and visual resources to 8
- Know that anything can be counted e.g. claps, drum beats... to 8
- Count an irregular arrangement to 8
- Match numeral to quantity to 8

- Make sensible estimates using subitising within estimating number of pebbles, conkers, (link to <u>UtW</u>), etc.)
 - Begin to use the vocabulary (link to C&L) of addition and subtraction in practical contexts and in discussion part, whole, altogether, take away, more than, less than to 8 inc. comparison of quantities

- Display a deep understanding of the composition of numbers up to 8 e.g. make 8 in different ways (with concrete aids) (use manipulatives e.g. 10 frames and double sided counters, numicon (including over lapping), unifix, part whole model
- Become more confident with the part whole model for numbers to 8
- Find 1 more and 1 less using numbers to 8 compare using manipulatives and number <u>tracks</u> (links to 'Number Patterns – compare quantities up to 10)
- Mentally recall addition bonds up to 5 through the language of part whole
- Mentally recall subtraction facts up to 5 through the language of part whole
- Find number bonds up and including 6, 7 and 8 (using concrete aids to help)
- Explore that addition and subtraction are related (practically through the language of part whole)
- Subitise (perceptual) to 5- dots on a die, numicon piece, ten-frame, real objects
- Recognise doubles up to 4 (double 1, 2, 3, 4) concrete aid or fingers (within composition)
- R- By the end of the Autumn Term children should be able to...
 - Recognise and name numbers 0 to 5 when not in order
 - Counting: 1:1 correspondence to 5 how many?
 - Counting: 1:1 correspondence to 5 give me?
 - Know that anything can be counted (to 5) claps, drum beats...
 - Count an irregular arrangement to 5
 - Understand that zero means nothing
 - Match numeral to quantity to 5 concrete and visual
 - Display a deep understanding of the composition of numbers up to 5 (use manipulatives e.g. 5 frames and double-sided counters, numicon (including over lapping), unifix, part whole model
 - Explore the concept of wholes and parts using objects, quantities and numbers within numbers
 - Find 1 more and 1 less <u>numbers</u> to 5 using concrete and number track (not no. line at this point)
 - Find number bonds to 2, 3 and 4 (using concrete aids to help)
 - Subitise (perceptual) to 4 dots on a die, numicon piece, ten-frame, real objects
 - Recognise doubles 1 and 2 concrete aid or fingers (within composition)

- Begin to use ordinal numbers first, second ... tenth in real life situations (e.g. race results/ days of the month)(K) (SSM)
- Understand largest, smallest & number in-between up to 8 no. track
- Form the digits 0-8 accurately
- Say number sequences within 10 forwards and backwards eg.
 4,5,6,2? 7,6,5??
- Explore the language of halves e.g. cut the fruit,

- Begin to understand and use ordinal numbers first, second -- in real life situations (e.g. race results/position in queue)
- Know that a pair means two
- Understand and find pairs of socks, gloves, legs ...
 (practically using the vocabulary same/ <u>different</u>) <u>UtW</u>
- Order and compare sets of numbers and quantities/objects up to 5 (UtW)
- Understand largest and smallest numbers within 5 using practical/visual aids e.g. no. track
- Form the digits 0 to 5 accurately
- Understand and use directional language forwards, backwards, turn around, on top, underneath, next to. Drip Feed

Early Learning Goal: Mathematics | Numerical Patterns

Children at the expected level of development will:

- · Be able to verbally count beyond 20, recognising the patterns of the counting system
- . Compare quantities up to 10 in different contexts, recognising when one quantity is greater than, less than, or the same as the other quantity
- Explore and represent patterns within numbers up to 10, including odd and even numbers, double facts and how quantities can be distributed equally

Progression towards the Early Learning Goal

By the end of the Summer term children should be able to...

- Count by rote from 0 forwards to 20 and beyond
- Count by rote forwards in 1s from any number to 20 and beyond
- Compare and order a variety of quantities up to 10, recognising greater than, less than and the same as in practical context (inc. quantities)
- Understand and use the vocabulary more, most, fewer, less than and equals, the same as with quantities up to 10
- Instant recognition of odd and even numbers to 10 represented by structures e.g. dots, even numbers always have a partner/pairs (made visible)
- Automatic recall of doubles to 5 (double 1,2,3,4 & 5)

Other areas to consider...

- Count to/back in 1s from 20 count people onto/off a queue/add/take away single objects
- Pronounce teen numbers correctly sixteen not sixty

SSM

- Chant the months of the year by heart
- Begin to link ordinal numbers to each month
- . Know which day and month comes before/ after a given day and month
- Name the four seasons
- Becoming aware of the analogue clock counting around the clock to 12 and recognise and read o'clock times
- Becoming aware of the language associated with time (long hand, short hand, hour, minutes, clock, watch)
- Compose and decompose shapes, children recognise a shape can have other shapes within it, just as numbers can
- Classify and sort objects according to a <u>criteria</u> and begin to sort objects using own criteria
- Continue given repeating patterns (sound, colour, shape, objects)
- Create own repeating patterns.
- Order and compare 3 objects according to length, mass, capacity
- Understand and use the vocabulary longer, taller, wider, shorter, narrower, heavier, lighter, deep, shallow.
- Recognise and calculate using coins 1p, 2p, 5p, 10p, 20p

R= By the end of the Spring term children should be able to...

- Count in 1s forwards to 20 visual aid
- Count forwards in 1s from any number (to 20) visual aid
- Count back in 1s from 20- visual aid
- · Say the number before and after to 10 visual aid
- Compare a variety of quantities up to 5 recognising more/greater than, fewer/less than and the same as
- Understand and use the vocabulary more, most, greater than, fewer, less than and equals, the same as with quantities up to 5
- Explore odd and even numbers to 8 (represented by structures) recognising and discussing the patterns e.g. odd numbers

- Instant recall +1 -1 numbers to 20 visual aid
- Pronounce numbers correctly with support copy me

SSM

- Chant the days of the week
- Know there are 7 days in a week
- Know which day comes before/ after a given day
- Know which days are the weekend
- Know what day it is today, yesterday, tomorrow
- Chant the months of the year with support
- . Know which month your birthday is in

- there's always one left out and even numbers always have a partner
- Explore that addition and subtraction are related (practically through the language of part whole)
- Doubles to 5 concrete aid or fingers.

- Understand general time of day and chronology of day in school and at home (develop vocab: morning, lunch, tea, home time, bed etc)
- Understand position through words e.g. "The bag is under the table," with no pointing (under, on top, next to, behind, in front)
- Name and describe common solid shapes cube, cuboid, Use the language solid, face, edges
- Sort objects using two criteria e.g. Sort solid shapes straight edges, curved edges
- Find something bigger than, smaller than, taller than, shorter than, heavier, lighter, deeper.
- Find something the same size, equal to (length, weight, capacity)
- Continue a simple repeating pattern e.g. red, blue, red ... apple, banana, apple ...
- Notice and correct an error in a repeating pattern
- · Talk about money using the terms, pennies, pence, change, amount
- Read price tags in role play shop up 1p, 2p, 5p,10p

By the end of the Autumn Term children should be able to...

- Count by rote forwards and backwards to 10 visual aid
- Hold fingers up correctly for each number to 10
- Count on and back in 1s from any number to 10 visual aid and fingers
- Know by heart the number before and after numbers to 5
- Chant rhymes involving numbers e.g. 1,2 buckle my shoe...

MZZ

- Chant the days of the week with support.
- Begin to know what day it is today.
- Begin to know what day it is tomorrow.
- Sort objects using a given criteria e.g. big, small, heavy, light.
- · Name and describe common flat shapes circle, square, rectangle, triangle.
- Use the language flat, sides and corners.
- Classify and sort objects into sets according to given criteria, areas in classroom with labels, block area, pencils into colours, buttons e.g. colour, shape, holes in centre,
- Copy a given pattern (sound, colour, shape, objects _]e.g. clap, clap, click... red, blue, red ...
 apple, grape, orange... square, triangle, square ...
- Use templates/ stencils as patterns to produce an identical image e.g. draw around stencils and templates.
- Copy given pictures/patterns from resources (both natural and manmade e.g. conkers, twigs, leaves, inset shape patterns, block area make a model from given picture.
- Understand position through words and real scenarios, pictures for example, "The bag is under the table," (under, on top, next to, behind, in front)
- Discuss simple routes forwards, backwards, turn, corner.
- Begin to describe a sequence of events, real or fictional, using words such as 'first', 'then.
- Pay for items in role play shop using pennies.
- Know that coins are collectively called money and we spend them.



CPD

All of our children can be mathematicians!

We apply the mastery approach to our staff CPD to model ensure all teachers are as skilled as possible to teach maths. All staff means SLT, teachers and support staff!

Maths Lead CPD

LET Maths Network

NCETM Maths Hub

TfC Sunderland

National CPD Lead Visits

Teacher CPD

Monitoring & Assessment Evidence Drives CPD

Whole-School

Individual

LET Maths Network

NCETM Maths Hub

Teaching Assistant CPD

LET TA Network

NCETM Maths Hub



Nc Coverage

All of our children can be mathematicians!



	Statement Statem	Year
	count to and across 100, forwards and backwards, beginning with 0 or 1, or from any given number	1
ne	count, read and write numbers to 100 in numerals;	1
Value	count in multiples of 2s, 5s and 10s	1
Place	given a number, identify 1 more and 1 less	1
P	identify and represent numbers using objects and pictorial representations	1
	read and write numbers from 1 to 20 in numerals and words	1
	read, write and interpret mathematical statements involving addition (+), subtraction (-) and equals (=) signs	1
-	represent and use number bonds and related subtraction facts within 20	1
+	add and subtract one-digit and two-digit numbers to 20, including 0	1
	solve one-step problems that involve addition and subtraction	1
x/÷	solve one-step problems involving multiplication and division	2
FR	recognise, find and name a half as 1 of 2 equal parts of an object, shape or quantity	2
	recognise, find and name a quarter as 1 of 4 equal parts of an object, shape or quantity	2
S	compare & describe measures	1
ure	measure and record	2
Measure	recognise and use language relating to dates, including days of the week, weeks, months and years	1
Š	tell the time to the hour and half past the hour and draw the hands on a clock face to show these times	2
O	recognise and name common 2-D and 3-D shapes	1
	describe position, direction and movement, including whole, half, quarter and three-quarter turns	2



	Statement	Year
	count in steps of 2, 3, and 5 from 0, and in 10s from any number, forward and backward	2
Place Value	recognise the place value of each digit in a two-digit number (10s, 1s)	2
۸	identify, represent and estimate numbers using different representations, including the number line	2
ce	compare and order numbers from 0 up to 100; use <, > and = signs	2
Pla	read and write numbers to at least 100 in numerals and in words	2
	use place value and number facts to solve problems	2
	solve problems with addition and subtraction	2
	recall and use addition and subtraction facts to 20 fluently, and derive and use related facts up to 100	2
_	add and subtract numbers using concrete objects, pictorial representations, and mentally	2
_	show that addition of 2 numbers can be done in any order and subtraction of 1 number from another cannot	2
	recognise and use the inverse relationship between addition and subtraction	2
	recall and use multiplication and division facts for the 2, 5 and 10 multiplication tables, including odd and even	2
x/÷	calculate mathematical statements for multiplication and division	2
X/ ·	show that multiplication of 2 numbers can be done in any order (commutative) and division of 1 number by another cannot	2
	solve problems involving multiplication and division	2
FR	recognise, find, name and write fractions 1/3, 1/4, 2/4 and 3/4 of a length, shape, set of objects or quantity	2
ш.	write simple fractions, for example $1/2$ of $6 = 3$ and recognise the equivalence of $2/4$ and $1/2$	2
	choose and use appropriate standard units to estimate and measure length/height in any direction (m/cm); mass (kg/g); temperature (°C);	2
	capacity (litres/ml) to the nearest appropriate unit, using rulers, scales, thermometers and measuring vessels	
S	compare and order lengths, mass, volume/capacity and record the results using >, < and =	2
Measures	recognise and use symbols for pounds (£) and pence (p); combine amounts to make a particular value	2
ası	find different combinations of coins that equal the same amounts of money	2
Me	solve simple problems in a practical context involving addition and subtraction of money of the same unit, including giving change	2
	compare and sequence intervals of time	2
	tell and write the time to five minutes, including quarter past/to the hour and draw the hands on a clock face to show these times	2
	know the number of minutes in an hour and the number of hours in a day	2
	identify and describe the properties of 2-D shapes, including the number of sides, and line symmetry in a vertical line	2
try	identify and describe the properties of 3-D shapes, including the number of edges, vertices and faces	2
eometry	identify 2-D shapes on the surface of 3-D shapes	2
eo	compare and sort common 2-D and 3-D shapes and everyday objects	2
Q	order and arrange combinations of mathematical objects in patterns and sequences	2
	use mathematical vocabulary to describe position, direction and movement	2
S	interpret and construct simple pictograms, tally charts, block diagrams and table	2
Statistics	ask and answer simple questions by counting the number of objects in each category and sorting the categories by quantity	2
Ś	ask-and-answer questions about totalling and comparing categorical data	2



	Statement Statem	Year
	count from 0 in multiples of 4, 8, 50 and 100; find 10 or 100 more or less than a given number	3
<u>=</u>	recognise the place value of each digit in a 3-digit number (100s, 10s, 1s)	3
Value	compare and order numbers up to 1,000	3
Place	identify, represent and estimate numbers using different representations	3
윤	read and write numbers up to 1,000 in numerals and in words	3
	solve number problems and practical problems involving these ideas	3
	add and subtract numbers mentally	3
-/	add and subtract numbers with up to 3 digits, using formal written methods of columnar addition and subtraction	3
+	estimate the answer to a calculation and use inverse operations to check answers	3
	solve problems, including missing number problems, using number facts, place value, and more complex addition and subtraction	3
	recall and use multiplication and division facts for the 3, 4 and 8 multiplication tables	3
x/÷	write and calculate mathematical statements for multiplication and division	3
	solve problems, including missing number problems, involving multiplication and division	3
	count up/down in tenths; recognise that tenths arise from dividing an object into 10 equal parts & in dividing one-digit numbers by 1	5
	recognise, find and write fractions of a discrete set of objects: unit fractions and non-unit fractions with small denominators	3
Fractions	recognise and use fractions as numbers: unit fractions and non-unit fractions with small denominators	3
čŧ	recognise and show, using diagrams, equivalent fractions with small denominators	5
Ē	add and subtract fractions with the same denominator within one whole	3
	compare and order unit fractions, and fractions with the same denominators	3
	solve problems that involve all of the above	3
	measure, compare, add and subtract: lengths (m/cm/mm); mass (kg/g); volume/capacity	3
	measure the perimeter of simple 2-D shapes	4
es	add and subtract amounts of money to give change, using both £ and p in practical contexts	3
sur	tell and write the time from an analogue clock, including using Roman numerals from I to XII, and 12-hour and 24-hour clocks	3 (4)
Measures	estimate and read time with increasing accuracy to the nearest minute; record and compare time in terms of seconds, minutes and hours; use vocabulary such as o'clock, am/pm, morning, afternoon, noon and midnight	3
	know the number of seconds in a minute and the number of days in each month, year and leap year	3
	compare durations of events	3
$\overline{}$	draw 2-D shapes and make 3-D shapes using modelling materials; recognise 3-D shapes in different orientations and describe them	3
etr	recognise angles as a property of shape or a description of a turn	3
Geometry	identify right angles, recognise that 2 right angles make a half-turn, 3 make three-quarters of a turn and 4 a complete turn	3
Ğ	identify horizontal and vertical lines and pairs of perpendicular and parallel lines	3
	interpret and present data using bar charts, pictograms and tables	3
Statistics	solve one-step and two-step questions [for example 'How many more?' and 'How many fewer?'] using information presented in scaled bar	3
Sto	charts and pictograms and tables	



	Statement Statem	Year
	count in multiples of 6, 7, 9, 25 and 1,000	4
	find 1,000 more or less than a given number	4
ē	count backwards through 0 to include negative numbers	5
Value	recognise the place value of each digit in a four-digit number	4
e <	order and compare numbers beyond 1,000	4
ğ	identify, represent and estimate numbers using different representations	4
Plac	round any number to the nearest 10, 100 or 1,000	4
	solve number and practical problems that involve all of the above and with increasingly large positive numbers	4
	read Roman numerals to 100 (I to C) and know that over time, the numeral system changed to include the concept of 0 and PV	4
	add and subtract numbers with up to 4 digits using the formal written methods of columnar addition and subtraction where appro	4
	estimate and use inverse operations to check answers to a calculation	4
+	solve addition and subtraction two-step problems in contexts, deciding which operations and methods to use and why	4
	recall multiplication and division facts for multiplication tables up to 12 × 12	4
	use place value, known and derived facts to multiply and divide mentally	4
x/÷	recognise and use factor pairs and commutativity in mental calculations	4
χ, -	multiply two-digit and three-digit numbers by a one-digit number using formal written layout	5
	solve problems involving multiplying and adding	4
	recognise and show, using diagrams, families of common equivalent fractions	5
	count up and down in hundredths	5
	solve problems involving increasingly harder fractions	4
	add and subtract fractions with the same denominator	4
us	recognise and write decimal equivalents of any number of tenths or hundreds	5
Fractions	recognise and write decimal equivalents to 1/4 , 1/2 , 3/4	5
g	find the effect of dividing a one- or two-digit number by 10 and 100	4
Œ	round decimals with 1 decimal place to the nearest whole number	5
	compare numbers with the same number of decimal places up to 2 decimal places	5
	solve simple measure and money problems involving fractions and decimals to 2 decimal place	5
	solve problems that involve all of the above	4
	convert between different units of measure	4
S	measure and calculate the perimeter of a rectilinear figure (including squares) in centimetres and metres	4
Measures	find the area of rectilinear shapes by counting squares	5
ası	estimate, compare and calculate different measures, including money in pounds and pence	4
Ve	read, write and convert time between analogue and digital 12- and 24-hour clocks	4
<	solve problems involving converting from hours to minutes, minutes to seconds, years to months, weeks to days	4
	describe positions on a 2-D grid as coordinates in the first quadrant	4
	describe positions on a 2-D grid as coordinates in the lifst quadrant describe movements between positions as translations of a given unit to the left/right and up/down	4
-	plot specified points and draw sides to complete a given polygon	4
eometry	complete a simple symmetric figure with respect to a specific line of symmetry	4
ō	identify acute and obtuse angles and compare and order angles up to 2 right angles by size	5
မိ	identity acute and obtuse angles and compare and order angles up to 2 right angles by size identify lines of symmetry in 2-D shapes presented in different orientations	5
	compare and classify geometric shapes, including quadrilaterals and triangles, based on their properties and sizes	6
φ	interpret and present discrete and continuous data using appropriate graphical methods, including bar charts and time graphs	4
	solve comparison, sum and difference problems using information presented in bar charts, pictograms, tables and other graphs	4



	Statement Statem	Year
	read, write, order and compare numbers to at least 1,000,000 and determine the value of each digit	6
Φ Φ	count forwards or backwards in steps of powers of 10 for any given number up to 1,000,000	6
율음	interpret negative numbers in context, count forwards and backwards with positive and negative whole numbers, including through 0	6
- >	round any number up to 1,000,000 to the nearest 10, 100, 1,000, 10,000 and 100,000	6
	read Roman numerals to 1,000 (M) and recognise years written in Roman numerals	6
	add and subtract whole numbers with more than 4 digits, including using formal written method	5
-	add and subtract numbers mentally with increasingly large numbers	5
+	use rounding to check answers to calculations and determine, in the context of a problem, levels of accuracy	5
	solve addition and subtraction multi-step problems in contexts	5
	identify multiples and factors, including finding all factor pairs of a number, and common factors of 2 numbers	5
	know and use the vocabulary of prime numbers, prime factors and composite (non-prime) numbers	5
	recognise and use factor pairs and commutativity in mental calculations	5
	establish whether a number up to 100 is prime and recall prime numbers up to 19	5
	multiply numbers up to 4 digits by a one- or two-digit number using a formal written method	5
x/÷	multiply and divide numbers mentally, drawing upon known facts	5
	divide numbers up to 4 digits by a one-digit number using the formal written method of short division	5
	multiply and divide whole numbers and those involving decimals by 10, 100 and 1,000	4
	recognise and use square numbers and cube numbers, and the notation for squared (2) and cubed (3)	5
	solve problems involving multiplication and division, including using their knowledge of factors and multiples, squares and cubes	
	solve problems involving addition, subtraction, multiplication and division and a combination of these	5
	solve problems involving multiplication and division, including scaling by simple fractions and problems involving simple rates compare and order fractions whose denominators are all multiples of the same number	
	identify, name and write equivalent fractions of a given fraction, represented visually, including tenths and hundredths	5
	recognise mixed numbers and improper fractions and convert from one form	5
	add and subtract fractions with the same denominator, and denominators that are multiples of the same number	6
	multiply proper fractions and mixed numbers by whole numbers, supported by materials and diagrams	5
š	read and write decimal numbers as fractions	5
Fractions	read and write decimal numbers as iractions recognise and use thousandths and relate them to tenths, hundredths and decimal equivalents	5
문	round decimals with 2 decimal places to the nearest whole number and to 1 decimal place	5
	read, write, order and compare numbers with up to 3 decimal places	5
	solve problems involving number up to 3 decimal places	5
	solve problems which require knowing percentage and decimal equivalents	5
	recognise the per cent symbol (%) and understand that per cent relates to 'number of parts per 100	5
	convert between different units of metric measure	5
Ş	understand and use approximate equivalences between metric units and common imperial units such as inches, pounds and pints	5
Measures	measure and calculate the perimeter of composite rectilinear shapes in centimetres and metres	4
Š	calculate and compare the area of rectangles	5
¥	estimate volume	5
	solve problems involving converting between units of time	5
	identify, describe and represent the position of a shape following a reflection/translation, using the app language, and know that the shape has not changed	5
	identify 3-D shapes, including cubes and other cuboids, from 2-D representations	5
Geometry	know angles are measured in degrees: estimate and compare acute, obtuse and reflex angles	5
ō	draw given angles, and measure them in degrees	5
ď	identify acute and obtuse angles and compare and order angles up to 2 right angles by size	5
	Calculate missing angles	5
at st	solve comparison, sum and difference problems using information presented in a line graph	5
w 0	complete, read and interpret information in tables, including timetables	5



	Statement	Year
Place Value	read, write, order and compare numbers up to 10,000,000 and determine the value of each digit	6
	round any whole number to a required degree of accuracy	6
	use negative numbers in context, and calculate intervals across 0	5
	solve number and practical problems that involve all of the above	6
	add and subtract whole numbers with more than 4 digits, including using formal written method	6
	add and subtract numbers mentally with increasingly large numbers	6
+	use rounding to check answers to calculations and determine, in the context of a problem, levels of accuracy	6
•	solve addition and subtraction multi-step problems in contexts	6
$\overline{}$	identify multiples and factors, including finding all factor pairs of a number, and common factors of 2 numbers	5
	know and use the vocabulary of prime numbers, prime factors and composite (non-prime) numbers	5
	recognise and use factor pairs and commutativity in mental calculations	5
	establish whether a number up to 100 is prime and recall prime numbers up to 19	5
	multiply numbers up to 4 digits by a one- or two-digit number using a formal written method	6
	multiply and divide numbers mentally, drawing upon known facts	6
x/÷	divide numbers up to 4 digits by a one-digit number using the formal written method of short division	6
	multiply and divide whole numbers and those involving decimals by 10, 100 and 1,000	5
	recognise and use square numbers and cube numbers, and the notation for squared (2) and cubed (2)	5
	solve problems involving multiplication and division, including using their knowledge of factors and multiples, squares and cubes	5
	solve problems involving addition, subtraction, multiplication and division and a combination of these	6
	solve problems involving multiplication and division, including scaling by simple fractions and problems involving simple rates	6
	use common factors to simplify fractions; use common multiples to express fractions in the same denomination	6
	compare and order fractions, including fractions >1	6
	add and subtract fractions with different denominators and mixed numbers, using the concept of equivalent fractions	6
s	multiply simple pairs of proper fractions, writing the answer in its simplest form [for example, $1/4 \times 1/2 = 1/8$]	5
6	divide proper fractions by whole numbers [for example, $1/3 \div 2 = 1/6$]	6
fractions	associate a fraction with division and calculate decimal fraction equivalents [for example, 0.375] for a simple fraction [for example, 3/8]	6
Æ	identify the value of each digit in numbers given to 3 decimal places and multiply and divide numbers by 10, 100 and 1,000 giving answers up to 3 decimal places	5
	multiply one-digit numbers with up to 2 decimal places by whole numbers	5
	use written division methods in cases where the answer has up to 2 decimal places	5
	solve problems which require answers to be rounded to specified degrees of accuracy recall and use equivalences between simple fractions, decimals and percentages, including in different contexts	6
	use simple formulae	4
o	generate and describe linear number sequences	6
Algebra	express missing number problems algebraically	6
ğ	find pairs of numbers that satisfy an equation with 2 unknowns	6
٩	enumerate possibilities of combinations of 2 variables	6
	solve problems involving the relative sizes of 2 quantities where missing values can be found by using integer multiplication and division facts	6
.0	solve problems involving the relative sizes of 2 goarnines where missing values can be round by using integer moniplication and airistornacis solve problems involving the calculation of percentages (for example, of measures and such as 15% of 360) and the use of percentages for comparison	6
Ratio	solve problems involving the calculation of percentages for example, of measures and soch as 15% of 360) and the use of percentages for companion solve problems involving similar shapes where the scale factor is known or can be found	6
-	solve problems involving unequal sharing and grouping using knowledge of fractions and multiples	6
	solve problems involving the calculation and conversion of units of measure, using decimal notation up to 3 decimal places	5
-	use, read, write and convert between standard units, converting measurements	5
ē	convert between miles and kilometres	5
Measures	recognise that shapes with the same areas can have different perimeters and vice versa	6
Vec	recognise when it is possible to use formulae for area and volume of shapes	6
~	calculate the area of parallelograms and triangles	6
	calculate, estimate and compare volume of cubes and cuboids using standard units	6
	describe positions on the full coordinate grid (all 4 quadrants)	5
>	draw and translate simple shapes on the coordinate plane, and reflect them in the axes	5
ometry	draw 2-D shapes using given dimensions and angles	5
æ	recognise, describe and build simple 3-D shapes, including making nets	6
Geo	compare and classify geometric shapes based on their properties and sizes and find unknown angles in any triangles, quadrilaterals, and regular polygons	6
	recognise angles where they meet at a point, are on a straight line, or are vertically opposite, and find missing angles	5
	illustrate and name parts of circles, including radius, diameter and circumference and know that the diameter is twice the radius	6
S	interpret and construct pie charts and line graphs and use these to solve problems	6
	calculate and interpret the mean as an average	6